openreach



Identifying our equipment



If you're planning or building a new development, working on a regeneration project or undertaking roadworks it's likely that you'll come across some of our network infrastructure.

This guide includes images and descriptions of the most common types of equipment (past and present) to help you identify what's on your site so we can best advise you if you need anything moved or removed.

If you're not sure, please contact us – ideally sending a photo of the plant on your site – before you start work.

Poles and attachments

There are currently three materials used for poles: wood, steel and fibreglass. Wooden poles vary in length from 7 to 15m depending on the span the lines need to cover.

There are two types of pole in use:

- Radial Distribution Poles: typically to serve a number of properties in a street
- Carrier Poles: typically found in more rural locations, these are often used to provide an overhead route from A to B.



Pole markings



Owner of the pole – In this case BT. Older poles may also be marked as GPO or PO

Pole length and class (light, medium or stout)
- 10L = 10m light

Year of preservation – 97

Supplier marker and type of wood – 2I = supplier 2 and Imported (I)



The punch hole sign is a testing cycle sign. This label is for internal Openreach use.

The pole reference number:

Distribution Pole – The letters DP, plus a number, in this case 19.

Carrier Pole – No letters, just a number will be shown.

You may also see square metal labels with a letter on a pole, i.e. C, D, H, SD and Z. These indicate the status of the pole to a visiting engineer.


Street covers and cabinets

Street covers and cabinets (PCP) have changed over the years, from cast iron to fibreglass to pressed steel. Sizes vary and all are made in single door versions. The most common examples are:



How to spot one of our cabinets: keys and markings

Openreach and Virgin Media both have street cabinets and they look quite similar. Often the only difference is the type of key needed to open them. Openreach cabinets have a triangular or star shaped insert, while Virgin Media use conventional keys (see below).





All Openreach cabinets, frames and covers, are marked to show who owns them. Examples of these markings and the materials cabinets are made of are shown below.



Cast iron GPO marking



Fibreglass Telecom marking



Steel BT marking

Carriageway covers

These boxes generally contain small customer connections. The old type of covers were made of concrete with a concrete lid while current covers are made of fibreglass and have a steel lid.

There are generally two types of carriageway covers. Those with a T-shaped key, the Silent Night, and those with a D-shaped key, the Elkington. Both types were supplied in all sizes and while the design varied slightly all have ownership markings on them.

All sizes are approximate.

Carriageway covers with two triangular lids



CW No.1 Silent Night 680mm x 680mm



CW No.1 old type (Elkington) inserts vary



Very old round CW no.1

Carriageway covers with four triangular lids



CW No.2 Silent Night 1220mm x 680mm



CW No.2 old type (Elkington)

Carriageway covers with six triangular lids



CW No.3 current type



CW No.3 Silent Night type



CW No.3 Elkington type

Footway covers

Footway covers come in six basic sizes: small, medium, large, square, twin and triple, although there are size variants within some types. All sizes are approximate.

Small covers

These lids cover boxes which generally contain small customer connections. Previously the boxes and lids were made of concrete, but the current footway boxes are made of fibreglass and have steel lids.








Medium covers


There is only one size of cover in this category. This lid can be found on a fibreglass preformed box, JB26, as well as a concrete/brick chamber, JF2. As with the JB 23 small footway box above the JB26 will have a thin white edge around the cover while the JF2 has a fillet.





Large covers


Along with the twin, this is probably the most common footway type in the network. Originally the covers were made of cast iron and concrete but now they're just made of concrete.





Square covers


These covers are placed over manholes and are found in the footways and verges.





Twin covers

This cover shown in the section is probably the most common footway type in our network. Originally the cover was made of cast iron and concrete but now they're just made of concrete. You can see variations to the inserts and markings below.





Triple covers

The two sizes of triple lid covers are shown here.







Inserts and markings

In this section you can see examples of the markings that you would expect to find on our equipment.

Footway

Examples of the current JF4 and JF5 inserts are shown below. The number '4' or '5' shown on the right hand side of the insert identifies the type. The letters 'DW' shown on the top right hand corner of the JF5 box indicate that this is a drive way lid built to stand further loading.








Carriageway

The current marking is shown below, with some of the older versions beneath.




Non-standard plant

Some locations have used bespoke cover infills which improve the aesthetics of the area, enhance paving designs or accommodate high tactile surfacing. The scope of these type of covers is endless.

Maintenance for these covers may not reside with Openreach as often the responsibility remains with the Authority.

A small selection of non-standard footway and carriageway covers are shown below.



Disclaime

This document contains information intended to help you to identify Openreach equipment on your site and is provided for information purposes only. Whilst Openreach makes every effort to ensure that the information contained in this document is accurate, Openreach does not represent that it is complete. The contents of this pack cannot be copied or reproduced in whole or in part without the written consent of British Telecommunications plc, through its division, Openreach.

© British Telecommunications plc 2016